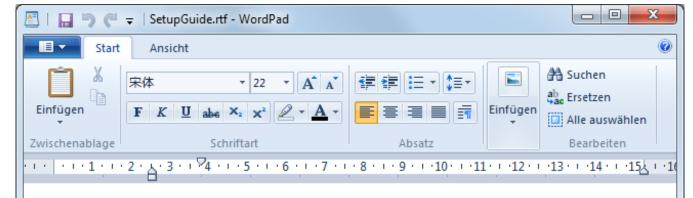


0-WEB.ru

G540 Programmer Driver For Windows 8

1/6



Setup Steps

Complete following step 1 to 3 befor connect the hardware to PC

- Open the folder DISK_1\EnglishVersion
- Double click the File "G540_Setup" to setup the G540 applycation program.

You can chang the setup location ,otherwise the default is C:\GeniusProgrammer

Return to windows desk after set G540 applycation program

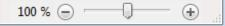
3.Excutee the "StgICproUSB_Insteller" at Windows "Start—Program-GeniusProgrammer" or at the folder DISK_1\EnglishVersion \USB_DRIVER

Note: This step is to pre-setup the USB driver. May be your computer will comsue some minutes to find the USB driver files. Wait patienly please.

4.Connect the G540 hardware to the USB interface of your computer The "Now hardware..." will be dispalyed at the right_down coener,and then the Finding Now Hardware Wizard dialog wnidow will show.

Select Automatic then click the Next buttomtill completion.

5.ALL the setup steps were finished fully. Now ,you can double click the icon G540 on the windows desk to start your usage



G540 Programmer Driver For Windows 8



0-WEB.ru

Tally ERP is software for business that helps you to keep record of balance sheets and calculates pay roll.. When I open the program, a Run-time error '0' appears and the program close and another 'Invalid data base' message appear.. TALLY 7 2 FREE FULL VERSION FOR LIFE TIME ACTIVATED Tally 7 2 free download - 7.

- 1. ezp2010 programmer driver windows 10
- 2. ch341a programmer driver windows 10
- 3. avr pocket programmer driver windows 10

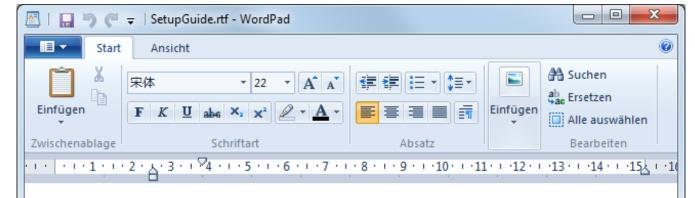
G540 Eprom Flash programmer Description 1 G540 Driver40-Pin ZIF socket USB communication.. Added Winbond W25Xxxx, and many other 8pin EEPROM, Flash support for a total of more than 6500 kinds of details of the IC to download G540Device_List 4.. Solve the PIC16F73, 77 93CXXX other error problem; 3) Added PIC18FXXX family support; 4).. 2, Tally 8 1, Tally 9 0) In the context supported by the hardware, the user for life G540 flash bios eprom devic programmer Package included 1 x G540 1 x CD 1 x USB cable 1 x PLCC32 converter 1 x PLCC44 converter OBD2Tuning supply Genius G540 USB Bios GAL Programmer G540 Eprom Flash programmer Wholesaler price/discount: please send email to info@obd2tuning.. G540 DriverG540 Genius ProgrammerG540 Programmer Windows 8 DriverG540 flash bios eprom device is Universal eprom flash gal avr pic 51 programmer.

ezp2010 programmer driver windows 10

ezp2010 programmer driver windows 10, ch341a programmer driver windows 7, ch341a programmer driver windows 10, ezp2019 programmer driver windows 10, avr pocket programmer driver windows 10, svod programmer driver windows 10, usbasp avr programmer driver windows 10, top2007 programmer driver windows 7, usb isp programmer driver windows 10, usbasp avr programmer driver windows 7, avr programmer driver windows 10, top2004 programmer driver windows 7, top3000 programmer driver windows 10, top programmer driver windows 7 <u>Aperture For Mac Os</u>

2 Central, Tally, Tally, and many more programs Tally Academy is an Authorised Tally Training and Tally Certification Center.. Source sdk base 2006 download free Genius G540 usb Universal programmer software is compatible with Windows2K/XP/Vista.. Tally 7 2 setup download, Download Accelerator Plus 10, Download Accelerator Plus 10.. 0 5 2, Tally! TALLY 7 2 FREE FULL VERSION FOR LIFE TIME ACTIVATED Filled under: COMPLETE SOFTWARE, Office and Reader. Typing Instructor For Kids Platinum download free for windows 8 current version

4/6



Setup Steps

Complete following step 1 to 3 befor connect the hardware to PC

- Open the folder DISK_1\EnglishVersion
- Double click the File "G540_Setup" to setup the G540 applycation program.

You can chang the setup location ,otherwise the default is C:\GeniusProgrammer

Return to windows desk after set G540 applycation program

3.Excutee the "StgICproUSB_Insteller" at Windows "Start—Program-GeniusProgrammer" or at the folder DISK_1\EnglishVersion \USB_DRIVER

Note: This step is to pre-setup the USB driver. May be your computer will comsue some minutes to find the USB driver files. Wait patienly please.

4.Connect the G540 hardware to the USB interface of your computer The "Now hardware..." will be dispalyed at the right_down coener,and then the Finding Now Hardware Wizard dialog wnidow will show.

Select Automatic then click the Next buttomtill completion.

5.ALL the setup steps were finished fully. Now ,you can double click the icon G540 on the windows desk to start your usage



Brother Printer Mfc 685Cw Driver Download

ch341a programmer driver windows 10

Gordis L. 2004. Epidemiology. Third Edition

USB powered, no external power supply Is very convenient to use The software is compatible with Windows2K/XP/Vista. <u>Download Indesign Mac Crack</u>

avr pocket programmer driver windows 10

The Bell Bandit Pdf

G540 Genius ProgrammerSoftware version V5 00, compared with 4 11 version: 1) To solve a problem loading the file; 2).. Added the PIC series with the load the hex file is automatically loaded configuration information functions.. G540 flash bios eprom device Genius G540 usb Universal programmer G540 flash bios eprom gal avr pic programmer G540 Eprom Flash programmer G540 flash bios eprom device programmer Software download: G540 eprom programmer support IC list: Updatable: by software Powerde: by USB Contour: 143mm×112 mm×25 mm.. System software upgrades Tally 7 2 setup download Tally ERP 9 Free Download Setup for windows.. com Place order: click: ' Delivery: Ship soon after confirmed After- sales service: 2.. We provide a one stop place for your Tally requirements, be it Tally Training, Tally Courses, Tally Certification, Tally Softwares (Tally 7. 34bbb28f04 Pasos Para Elaborar Un Manual De Crisis

34bbb28f04

Req: S.n. For Iwow For Mac